

Vishay MCB

# Rotational Absolute Magnetic Encoder, 33 mm and 37 mm Displacement Sensor



- Hall effect principle
- Especially dedicated to harsh conditions (vibrations, shocks, CEM, ...)
- Not sensitive to external magnetic fields and temperature
- Not sensitive to moisture and pollution
- Plug and play
- Very high precision (VHP)
- Protected design, patent EP 2711663

QUICK REFERENCE DATA		
Sensor type	ROTATIONAL, magnetic technology	
Output type	Cables	
Market appliance	Industrial	
Dimensions	Diameter 33 mm and 37 mm	

ELECTRICAL SPECIFICATIONS		
PARAMETER		
Voltage supply	5 V ± 0.25 V	
Current supply	≅ 200 mA max. at 5 V	
Output	SSI	
Connection	Shielded cable	
Useful electrical angle	360° (single turn)	
Absolute accuracy at -40 °C to +85 °C	Standard: $\pm 0.011^{\circ} = 15$ bits	
Resolution	21 bits	
Startup time	≤ 200 μs	
Refresh time	= 50 µs at sampling rate 20 kHz	
Latency time	= 50 µs at sampling rate 20 kHz	
Sampling rate	20 kHz ± 5 %	

MECHANICAL SPECIFICATIONS		
PARAMETER		
Mechanical angle	360°	
Maximum speed rotation	18 rpm (up to 760 rpm with decreasing of accuracy, see "Maximum Speed vs. Accuracy" chart)	
Weight	Ø 33 mm: 44.5 g ± 2 g; Ø 37 mm: 56.5 g ± 2 g	

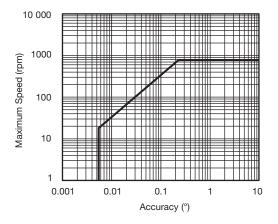
SAP PART NUMBERING GUIDELINES									
TYPE	MODEL	DESIGN	SIZE (mm)	TYPE	FUNCTION	ACCURACY (BITS)	RESOLUTION (BITS)	OUTPUT	PACKAGING
R = rotational	AM	E	033	М	1	15	21	I = SSI CW	B = box
n = rotational	AIVI	Ľ	037	IVI	I	15	21	1 = 331 GW	$\mathbf{D} = \mathbf{D}\mathbf{O}\mathbf{X}$

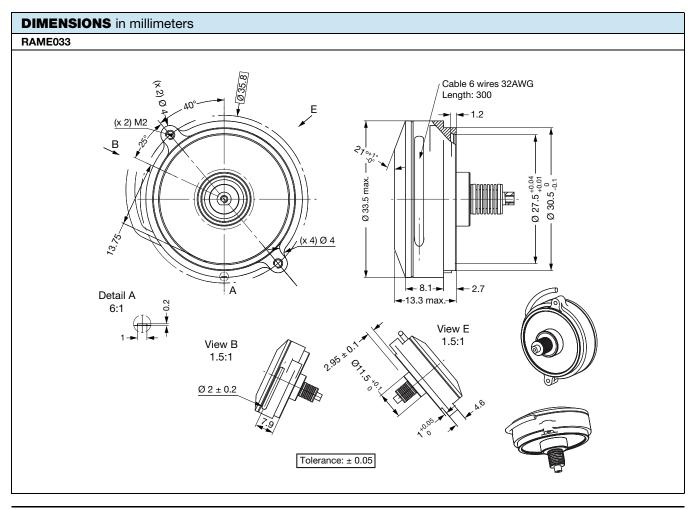


### Vishay MCB

PERFORMANCE	
PARAMETER	
Operating temperature range	-46 °C to +105 °C (-46 °C to +115 °C on request)
Storage temperature range	-54 °C to +105 °C (-54 °C to +115 °C on request)
Vibration	14.8 grms, 10 Hz to 2000 Hz for 20 min along the three major axis
Shock	50 g, 11 ms, $1/2$ sine, 3 shocks along the three axis

### MAXIMUM SPEED VS. ACCURACY CHART





For technical questions, contact: mcbprecisionpot@vishay.com

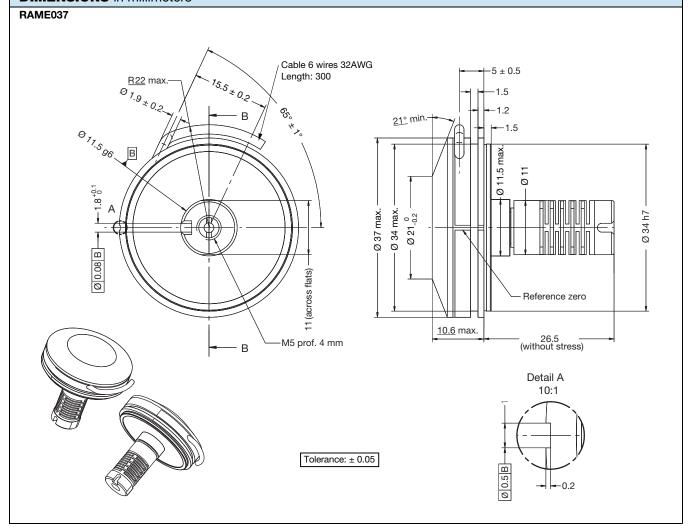
THIS DOCUMENT IS SUBJECT TO CHANGE WITHOUT NOTICE. THE PRODUCTS DESCRIBED HEREIN AND THIS DOCUMENT ARE SUBJECT TO SPECIFIC DISCLAIMERS, SET FORTH AT <a href="http://www.vishay.com/doc?91000">www.vishay.com/doc?91000</a>



### **RAME033, RAME037**

Vishay MCB

**DIMENSIONS** in millimeters



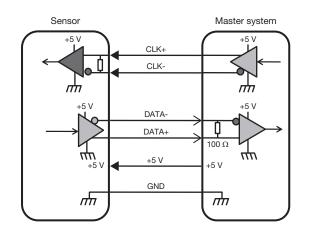


Vishay MCB

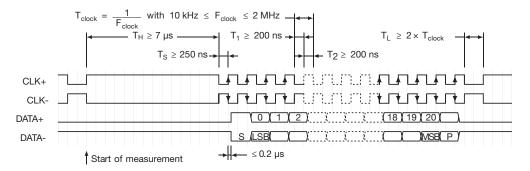
### ELECTRICAL INTERFACE DESCRIPTION - SSI INTERFACE

6 WIRES CONNECTIONS				
NAME	WIRE COLOR			
GND	Black			
+5 V	Red			
CLK+	Green			
CLK-	White			
DATA+	Yellow			
DATA-	Blue			

SSI PARAMETERS				
Output code	Binary			
Data differential interface	RS422 according to EIA-RS422			
CLK differential interface	RS422 according to EIA-RS422			
Minimum clock frequency	10 kHz			
Maximum clock frequency	2 MHz			
Data bit (n)	21 bits			



#### **Timing Diagram**



#### **OPTIONS**

• Other design on request (mechanical interfaces, electrical interfaces, ...)



Vishay

## Disclaimer

ALL PRODUCT, PRODUCT SPECIFICATIONS AND DATA ARE SUBJECT TO CHANGE WITHOUT NOTICE TO IMPROVE RELIABILITY, FUNCTION OR DESIGN OR OTHERWISE.

Vishay Intertechnology, Inc., its affiliates, agents, and employees, and all persons acting on its or their behalf (collectively, "Vishay"), disclaim any and all liability for any errors, inaccuracies or incompleteness contained in any datasheet or in any other disclosure relating to any product.

Vishay makes no warranty, representation or guarantee regarding the suitability of the products for any particular purpose or the continuing production of any product. To the maximum extent permitted by applicable law, Vishay disclaims (i) any and all liability arising out of the application or use of any product, (ii) any and all liability, including without limitation special, consequential or incidental damages, and (iii) any and all implied warranties, including warranties of fitness for particular purpose, non-infringement and merchantability.

Statements regarding the suitability of products for certain types of applications are based on Vishay's knowledge of typical requirements that are often placed on Vishay products in generic applications. Such statements are not binding statements about the suitability of products for a particular application. It is the customer's responsibility to validate that a particular product with the properties described in the product specification is suitable for use in a particular application. Parameters provided in datasheets and / or specifications may vary in different applications and performance may vary over time. All operating parameters, including typical parameters, must be validated for each customer application by the customer's technical experts. Product specifications do not expand or otherwise modify Vishay's terms and conditions of purchase, including but not limited to the warranty expressed therein.

Except as expressly indicated in writing, Vishay products are not designed for use in medical, life-saving, or life-sustaining applications or for any other application in which the failure of the Vishay product could result in personal injury or death. Customers using or selling Vishay products not expressly indicated for use in such applications do so at their own risk. Please contact authorized Vishay personnel to obtain written terms and conditions regarding products designed for such applications.

No license, express or implied, by estoppel or otherwise, to any intellectual property rights is granted by this document or by any conduct of Vishay. Product names and markings noted herein may be trademarks of their respective owners.